Earth System – Diagram Examples

The following diagrams show an example of the steps used to begin an Earth system diagram (Figures 1–10).

It starts with the question: How is the atmosphere connected to plants (the biosphere)?



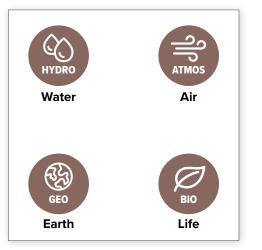


Figure 1.




Figure 2.

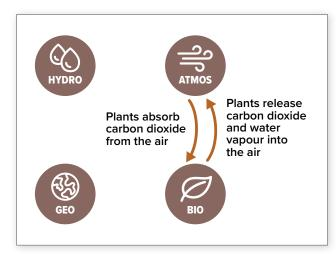


Figure 3.

This resource has been developed by Primary Industries Education Foundation Australia, Soil Science Australia and Soils For Life, supported through funding from the Australian Government's National Landcare Program.

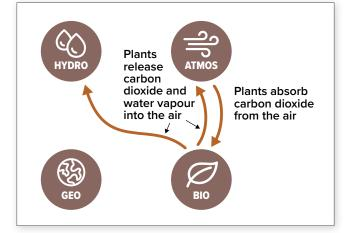








Earth System – Diagram Examples (cont.)





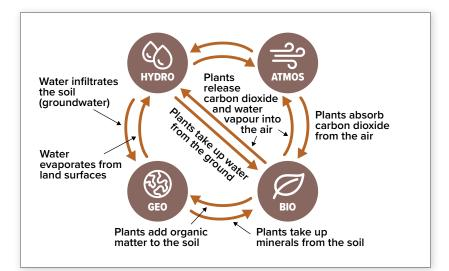
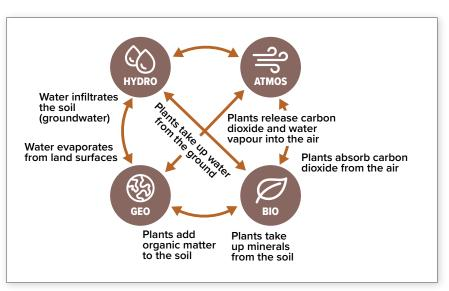


Figure 5.





This resource has been developed by Primary Industries Education Foundation Australia, Soil Science Australia and Soils For Life, supported through funding from the Australian Government's National Landcare Program.









Earth System – Diagram Examples (cont.)

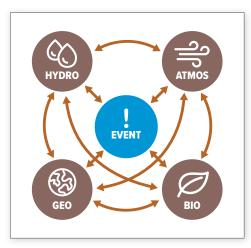


Figure 7.

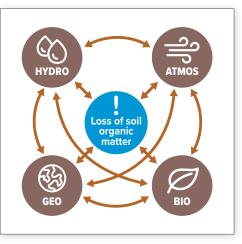


Figure 8.

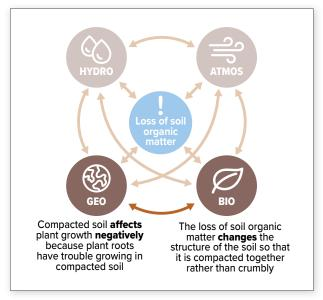


Figure 9.

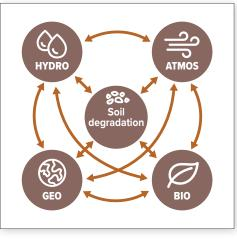


Figure 10.

This resource has been developed by Primary Industries Education Foundation Australia, Soil Science Australia and Soils For Life, supported through funding from the Australian Government's National Landcare Program.







